



PTOW01 - Bell Play Tower

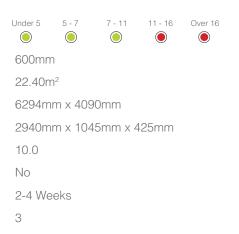


Product Features

- Laminated and tanalised redwood
 timber.
- Zinc plated & stainless steel fixings.
- Moulded HDPE Slide
- Large size professional handgrips.

Product Information

Intended Age Range Free Fall Height Minimum Surfacing Area (if applicable) Minimum Space Required (length x width) Dimension of Largest Part (length x width) Mass of Heaviest Part (Kg) Wheelchair Accessible Spare Part Availability Minimum persons required for assembly



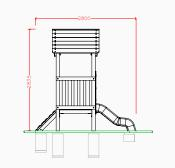
Great for encouraging physical activity.

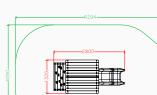


Plan elevation

25

PPI A









ESP, Eastham Place, Burnley, Lancashire BB11 3DA Tel: (01282) 43 44 45 Email: info@espplay.co.uk Information correct at 7 September 2023 4:03 pm © ESP Scotland Ltd 2017