

## PCAS08 - Saltwood Play Castle

## **Product Features**

- Laminated and tanalised redwood timber.
- Steel cored ropes.
- Zinc plated & stainless steel fixings.
- Moulded HDPE Slide.

## **Product Information**

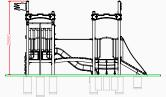
Intended Age Range Free Fall Height Minimum Surfacing Area (if applicable) Minimum Space Required (length x width) Dimension of Largest Part (length x width) Mass of Heaviest Part (Kg) Wheelchair Accessible Spare Part Availability Minimum persons required for assembly

- Large size professional handgrips.
- Steel fireman's pole.
- Great for encouraging physical activity.





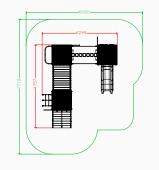
Side elevation



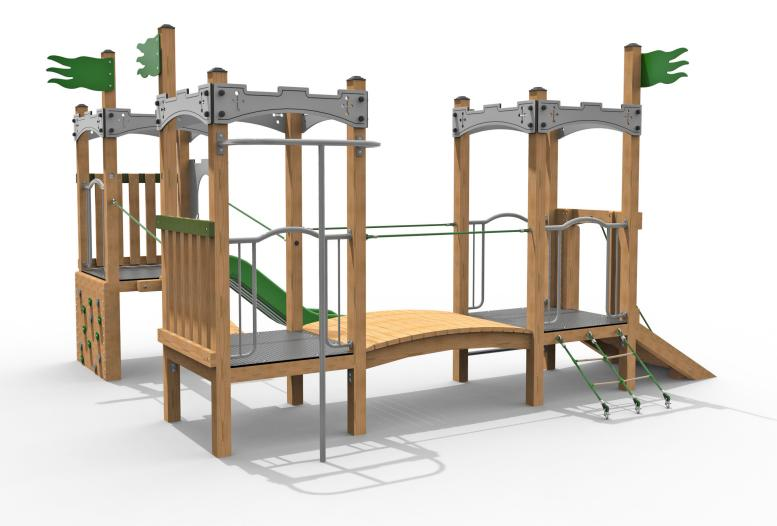


Plan elevation

Ξ



SPPLAY





ESP, Eastham Place, Burnley, Lancashire BB11 3DA Tel: (01282) 43 44 45 Email: info@espplay.co.uk Information correct at 7 September 2023 3:58 pm © ESP Scotland Ltd 2017